





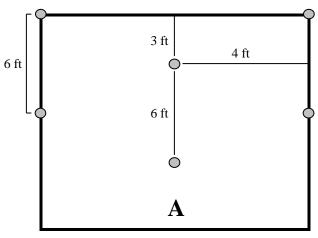


Curlex[®] Staple Pattern Guide

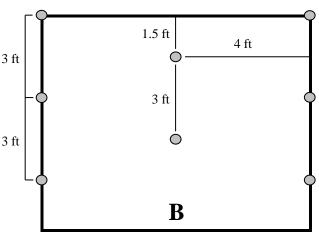
For 8 ft wide Curlex Erosion Control Blankets Adjust horizontal staple spacing for 4 ft and 16 ft wide Curlex Erosion Control Blankets

Application	Slope			Channel
	≤ 4H:1V	≤ 3H:1V	≤ .5H:1V	≤ 10.0 lb/ft² (480 Pa) Shear Stress ≤ 17 ft/sec (5.2 m/sec) Velocity
Staple Pattern	A	В	C	С

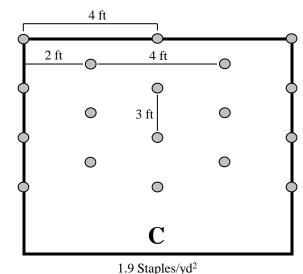
Staple Placement



0.6 Staples/yd²



1.1 Staples/yd2



Notes:

- 1. Recommended staples are a minimum 4 in biodegradable E-Staple®, as provided by American Excelsior Company, or 6 in wire for cohesive soils and 6 in biodegradable E-Staple®, as provided by American Excelsior Company, or 8 in wire for non-cohesive soils.
- 2. For best results insert staples so heads are parallel to the flow of
- 3. Adjust staple pattern so staples are placed in critical channel points (e.g. slope interface, channel bottom) as illustrated below.

Critical channel points are circled.

